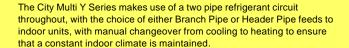


## PUHY-P300YJM-A

Standard Y Series 12hp Outdoor Unit

R410A Heat Pump





Pictures not to scale



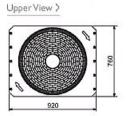
## Product Details

PUHY-P300YJM-A	
Capacity (kW):	
Heating (Nominal)	37.5
Cooling (Nominal)	33.5
Heating (UK)	35.6
Cooling (UK)	31.5
Power Input (kW) Heating (Nominal)	9.25
Power Input (kW) Cooling (Nominal)	9
Power Input (kW) Heating (UK)	12.4
Power Input (kW) Cooling (UK)	5.81
Max No. of Connectable Indoor Units	26
Airflow(m3/min)	170
Noise (dBA)	59
Width - mm	920
Depth - mm	760
Height - mm	1710
Weight - kg	215
Electrical Supply	380-415v, 50Hz
Phase	3
Mains Cable No. Cores	4 + earth
Starting Current (A)	8
Running Current (A) - Heating	14.2
Running Current (A) - Cooling	13.9
Fuse Rating (BS88) - HRC (A)	25

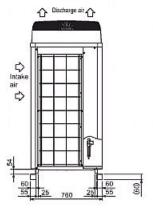
Piping Restrictions	
Total Piping Length (m)	1000
Furthest Piping Length (m)	165
Furthest Piping Length after 1st Branch (m)	40
Between Indoor and Outdoor Units - Height (m)	50
Between Indoor and Indoor Units - Height (m)	15

## Dimension

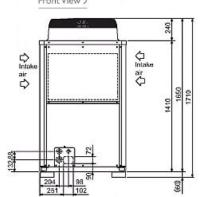
PUHY-P300YJM-A



Front View >



Side View >





Tel:

Fax:

Telephone: 01707 282880

Email: air.conditioning@meuk.mee.com Website: http://www.mitsubishielectric.co.uk/aircon

Mitsubishi Electric reserves the right to make any variation in technical specification to the equipment described, or to withdraw or replace products without prior notification or public announcement.



